


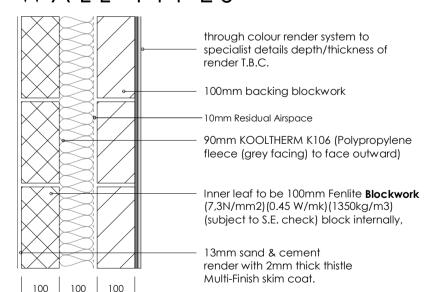
ROOFTYPES



Pitched Roof - SINGLE PLY 'COLD ROOF' (u-value: 0.15W/m²K)

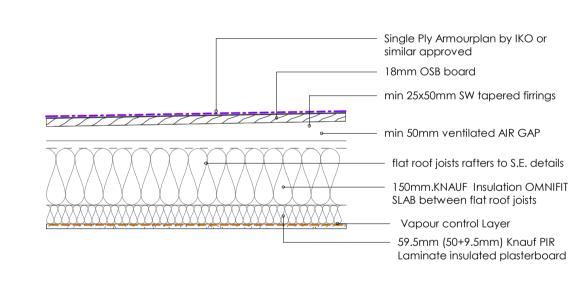
SCALE 1:10

WALL TYPES



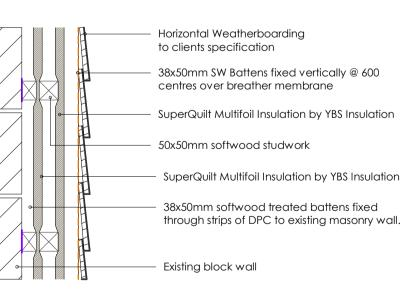
Through colour Render (u-value: 0.18W/m²K)

SCALE 1:10

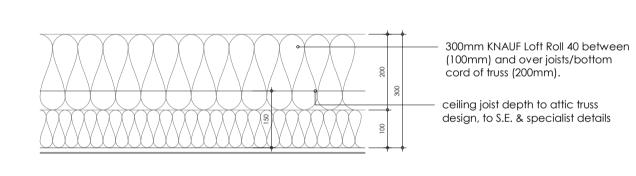


Flat Roof - SINGLE PLY 'COLD ROOF' (u-value: 0.15W/m²K)

SCALE 1:10



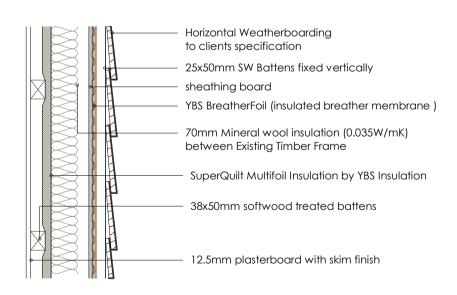
EXISTING BLOCK WALL HORIZONTAL TIMBER BOARDING FINISH
External Foil Insulation
(u-value: 0.18W/m²K)
SCALE 1:10



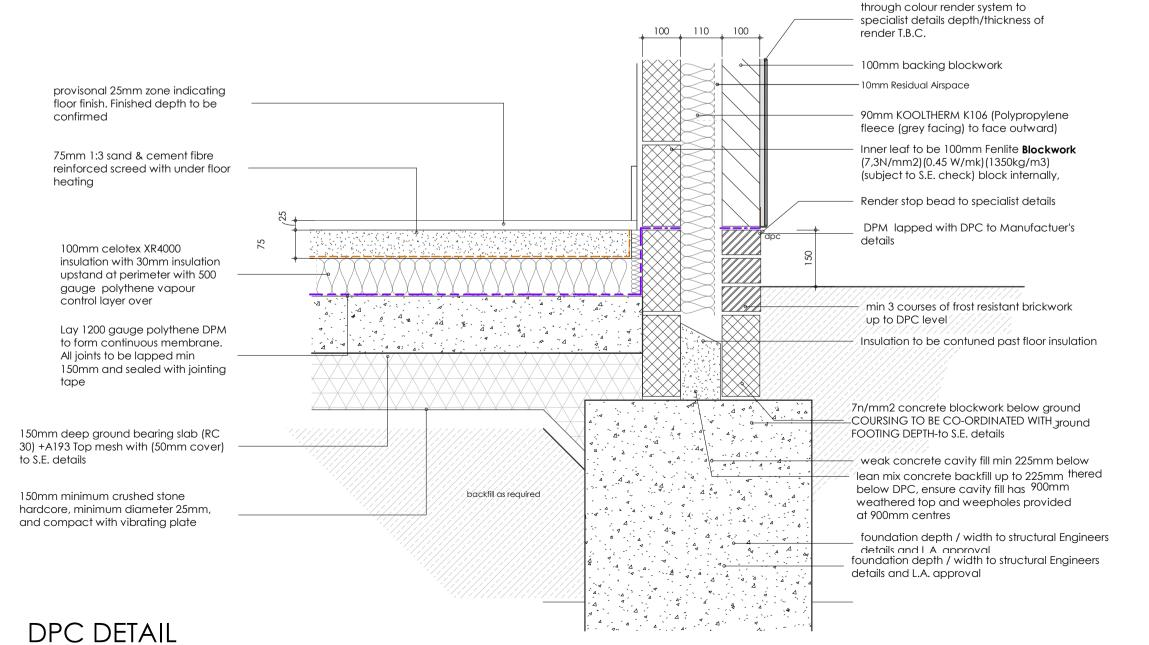
Render

scale1:10

Flat Sections of Ceiling (u-value: 0.15W/m²K) SCALE 1:10



EXISTING TIMBER FRAME -TIMBER BOARDING FINISH External + Internal Foil Insulation (u-value: 0.18W/m²K) SCALE 1:10







first issued 04/01/24 CH 1:50

job/drawing no/revision

22-010 - W013 - C

GA SECTIONS AND DETAILS

ENZA Architects